### DAV PUBLIC SCHOOL, KHERA KHURD/ BUDHPUR SUMMER HOLIDAYS HOMEWORK CLASS – II (2019- 2020)

#### Dear Parents,

Holidays are time when you connect with your child in many ways. As you are your child's first and most important teacher, you can encourage your child's love of learning by participating in educational activities at home. Working together on the activities will help your child to build confidence, learn to reason and develop skills necessary foor his/her education.

#### NOTE:

- 1 Please make your child complete his/her holiday homework.
- 2 Encourage your child to do the activities themselves and allocate a specific time to do homework.

#### **❖** ENGLISH

#### **OBJECTIVES**

- a) To enhance and improve upon calligraphy and stroke formation.
- b) To make efforts to improve word building and vocabulary.
- 1. Do practice of writing (a to z), (A to Z). (To be done in 3 in 1 notebook- 5 pages at least).
- 2. Cut and paste "ar" sound words from the newspaper in the activity file.
- 3. Make 5 5 flash cards of each sound blends with pictures (Take help from My English Reader) on A4 size sheet and decorate it. Do it according to your Roll Number.(10X10 inches).

SOUND WORDS	ROLL NUMBER
"ar"	1 to 5
"ai"	6 to 10
"ou"	11 to 15
"ow"	16 to 19
"wh"	20 to 23
"tch"	24 to 27
"oa"	28 to31

#### **\*** EVS

 Collect information and pictures related to the given class title 'SPRING SEASON' and make a poster on a pastel sheet, according to your roll numbers.

Clothes worn in Spring season	1 to 6
Flowers of Spring Season	7 to 12
Food eaten in Spring season	13 to 18
Festivals celebrated in Spring Season	19 to 24
Type of Weather in Spring Season	25 to 31

2. Make 4-4 Flash cards with pictures (10X 10inches) on the topics given below according to the roll number of your child.

TOPICS	ROLL NUMBER
"Our clothes – Types of Clothes according to season	1 to 5
"House to live in – different types of houses"	6 to 10
Different neighbourhood places like schools, hospitals etc"	11 to 15
"Different types of plants"	16 to 20
Pasting pictures of season and things used in that season"	21 to 25
"Traffic Signals"	26 to 31

- 3. Paste pictures of things used for Cleanliness in activity file.
- 4. Paste pictures of healthy and unhealthy food in activity file.

### Maths Work Sheet - 1

Write each number in expanded form

1) 56_	2) 79	
3) 59_	4) 73	
5) 90_	6) 77	
7) 98_	8) 94	
9) 32_	10) 64	
11) 49_	12) 88	
<sup>13)</sup> 66_	14) 26	
15) 80_	16) 95	
17) 69_	18) 67	
19) 82_	20) 93	

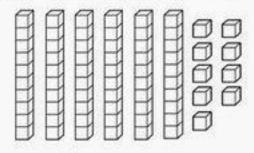
## **Maths Worksheet - 2**

Addition Practice - 1

Name \_\_\_\_\_

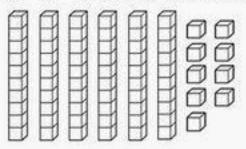
# Maths Work Sheet - 3 Place Value

Color in 36. Fill in the blanks.

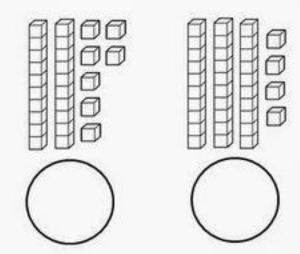


\_\_ tens \_\_ ones

Color in 48. Fill in the blanks.



\_\_ tens \_\_ ones



Write 26 in expanded form.

Write 45 in expanded form.

## Maths Work sheet -4

1) Write the number names for the following:

53	
80	
	4_20_6039004_0470064_0470065_60004_603
18	
23	
45	
77	
91	
9	
Z.	
11	
	THE SUPPLY SECTION SECTION IN THE SUPPLY SECTION SECTION

# Maths Work sheet - 5

िसे काशा-इसर्

- )) सुलेख दवारा अक्षरों की बनावट की सुधारें। (क-ह) (अ-अं) 5-5 पृष्ठ (3 in one note book)
- 2) अनुनासिक (\*) और अनुस्वार (\*) विते शब्दों के पतेश कार्ड बनाइए (5-5) चित्र चिपकाइए। अनुनासिक (\*) रोत न॰ (१से १५) अनुस्वार (\*) रोत न॰ (१६ से ३३) (A 4 size sheet)
  - 3) संयुक्त अक्षर (क्ष, त्र, त्र) से 10-10 शब्द विखिए। (3 in one note book)
    - धर्मशिक्षा:- किसी पाँच राष्ट्रपुरुषों अथवा प्रेरणास्त्रीत पुरुषों के चित्र चिपकाकर, उनके नाम तिखिए। (Activity file)